

Antenna JRMC - 1200 - 24/26 is designed for microwave links at the frequency band 24 and 26 GHz. Precise performance with deep reflector dish is complying with standard ETSI class 3 and FCC Cat. A.

Electrical parameters:

Frequency range 24.0 – 26.5 GHz

 $\begin{aligned} \textbf{Gain}_{-\text{Low frequency}} & 46.0 \pm 1 \text{ dBi} \\ \textbf{Gain}_{-\text{High frequency}} & 47.0 \pm 1 \text{ dBi} \end{aligned}$

Front to back ratio ≥ 73 dB

Beamwidth_{-3 dB} 0.65°

Return loss ≥ 18 dB

Polarization Linear, vertical/horizontal

US FCC Cat. A

Electrical Compliance

Class 3 ETSI EN 302-217-4-2

Mechanical parameters:

Parabola Ø 1200 mm , aluminium alloy

Radom Fiberglass

Input / output Circle waveguide Ø 8 mm

Installation for mast ø 80 - 120 mm

 \emptyset 60 - 80 mm – with wind bracing set

Operating wind load

- without wind bracing set 110 km/h (68 mph)

- with wind bracing set 140 km/h (87 mph)

Survival wind load 210 km/h (130 mph)

Weight of antenna 28.5 kg (63 lbs.)

Shipping dimensions – 1 pc 1300 x 800 x 1430 mm / 66 kg (146 lbs)

Shipping dimensions – 2 pcs 1300 x 1100 x 1430 mm / 101 kg (223 lbs)

Contact: Jirous, spol. s r.o. info@jirous.com April 2021



Usage:

The antenna is supplied together with a massive holder that allows easy mounting on a mast. Holder can be installed separately on the mast. Subsequently, the antenna with microwave unit can be simply hung up into it.

Antenna holder allows fine setting elevation \pm 15° and azimuth \pm 7°. Ready for right and left side mounting.

In the areas with the expected occurrence of the strong winds the usage of the (adjustable) wind bracing set is recommended. For mounting on the mast \emptyset 60 – 80 mm the usage of the (adjustable) wind bracing set is strongly recommended.

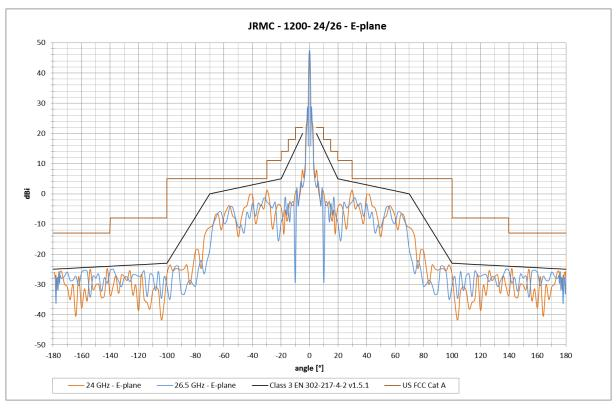
The usage of adjustable wind bracing set allows to set azimuth more comfortably.

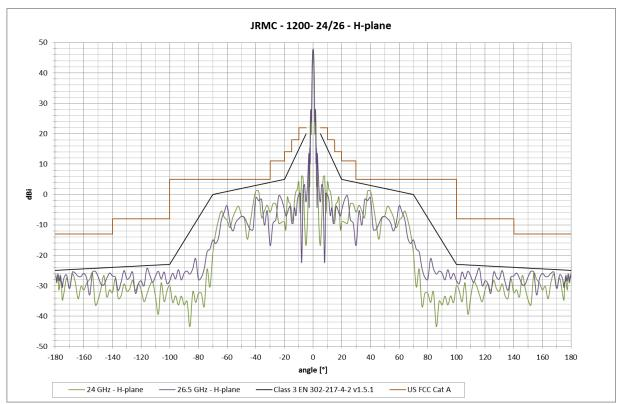
The wind bracing set or the adjustable wind bracing set are optional accessories.

Contact: Jirous, spol. s r.o.



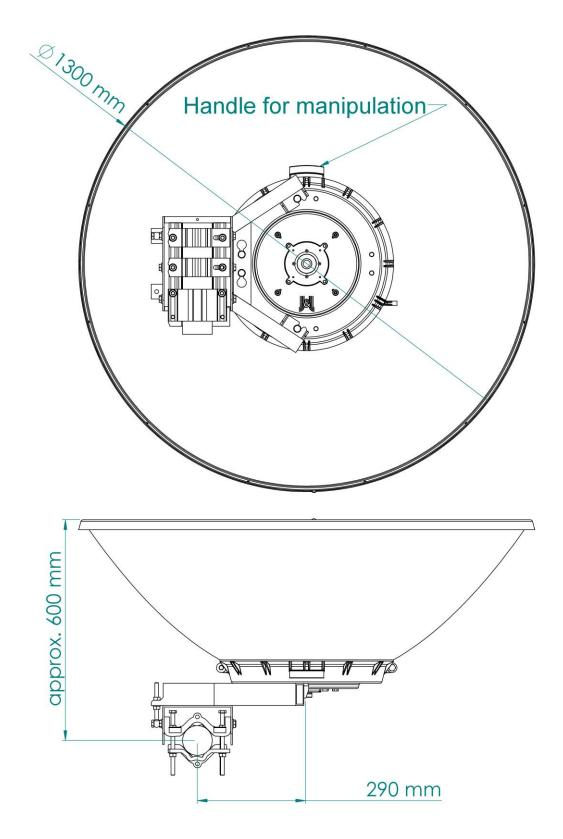
Measurement of radiation pattern:



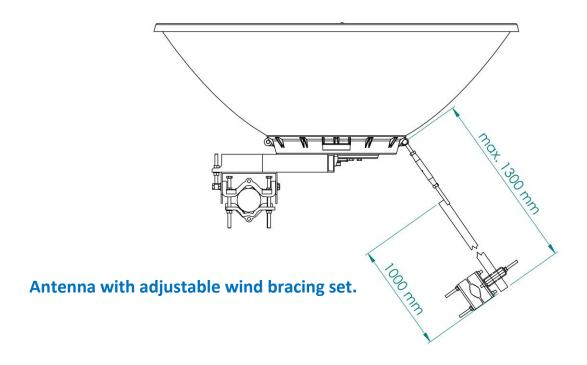


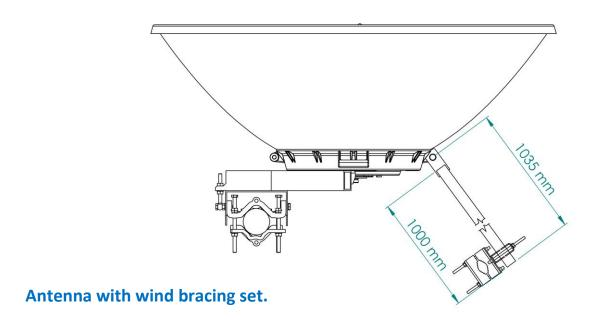


Outline:



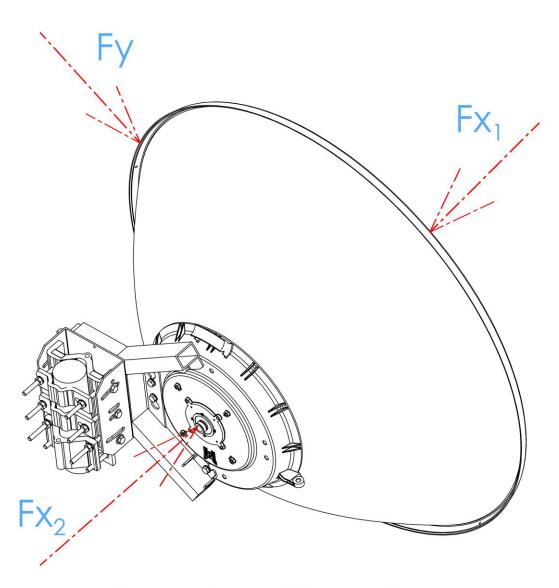








Wind loading:



Wind Loading at 200 km/h [125 mph]

Direction	Force [N]	Force [lbf]
Fx ₁	2696	606
Fx ₂	2186	491.4
Fy	247	55.5